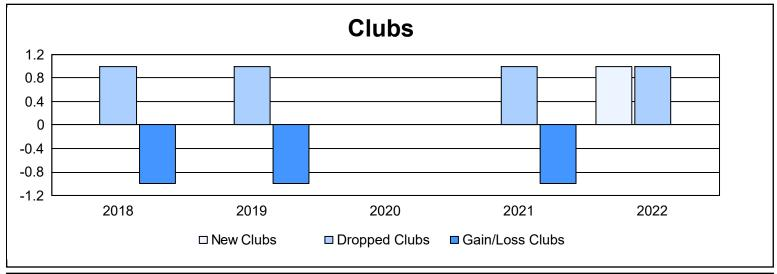
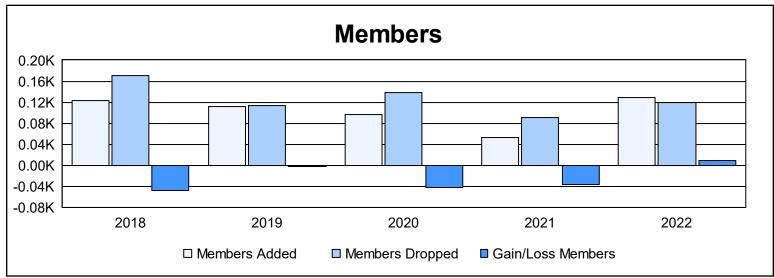
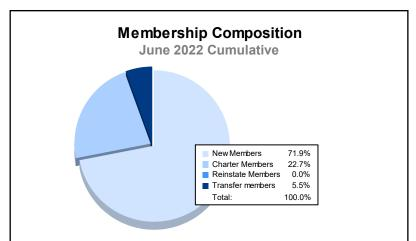
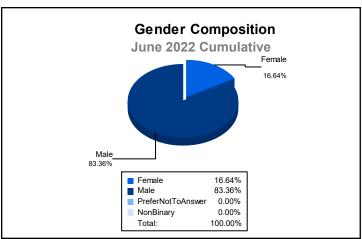
District 114 O As of June 2022 Cumulative

| Year | New Clubs | Dropped Clubs | Gain/ Loss Clubs | New Members | Charter Members | Reinstate Members | Transfer Members | Total Member Added | Total Members Dropped | Gain/ Loss Members |
|-----------|--------------|------------------|------------------------|----------------|--------------------|----------------------|---------------------|--------------------------|-----------------------------|--------------------------|
| 2017-2018 | 0 | 1 | -1 | 100 | 0 | 1 | 22 | 123 | 171 | -48 |
| 2018-2019 | 0 | 1 | -1 | 105 | 2 | 2 | 3 | 112 | 114 | -2 |
| 2019-2020 | 0 | 0 | 0 | 87 | 0 | 0 | 9 | 96 | 138 | -42 |
| 2020-2021 | 0 | 1 | -1 | 43 | 1 | 0 | 9 | 53 | 90 | -37 |
| 2021-2022 | 1 | 1 | 0 | 92 | 29 | 0 | 7 | 128 | 119 | 9 |
| Average | 0 | 1 | -1 | 85 | 6 | 1 | 10 | 102 | 126 | -24 |









MBR0065 Page 2 of 2 8/10/2022 3:05:28PM